U.S. Army Corps of Engineers Civil Works Program:

National Navigation Update World Trade and Transport

Conference

New Orleans, LA

Edward E. Belk, Jr PE Chief, Civil Works Programs HQ, US Army Corps of Engineers Washington, DC

February 8, 2018



US Army Corps of Engineers
BUILDING STRONG®



Securing Our Nation's Future Through Water



Navigation - Commerce, Intn'l Markets, Trade

USACE Operates 24,000 miles of Commercial Waterways; Generates \$18 B / 500,000 Jobs Annually; Supports 20% of US Jobs, 1/3 of GDP; Transportation = Decisive US Competitive Advantage

Flood and Disaster Risk Reduction

USACE Prevents > \$8 in Flood Damages per \$1 Invested; 14,700 Miles Levee → 12,700 Miles = Local O&M; 700 USACE Dams vs 87,000 National Inventory of Dams

Environment - Ecosystem Restoration and Environmental Stewardship

Hydropower - Inexpensive, Sustainable

USACE is the Nation's Largest Renewable Energy Producer 25% of US Hydropower, 3% of Total US Electricity

Drinking Water

USACE Produces 6.5 Billion Gallons per Day

Quality of Life – Local Economic Engines

USACE is the No. 1 Federal Provider of Outdoor Recreation, Contributing > \$16 B to Local Economies

Disaster Preparation/Response; Regulatory





CW Challenges and Opportunities

- Infrastructure Investment = Global Challenge
- Corps Civil Works Portfolio: 3,000+ Operational Projects, with Replacement Value of Approx \$268B

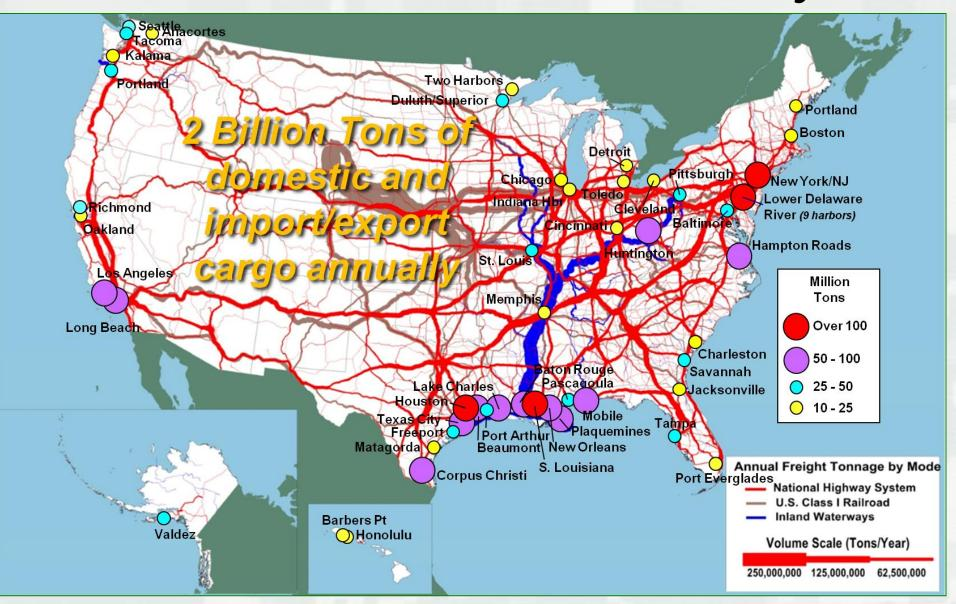


- Civil Works New Construction Backlog → \$ 76B
- Dam Safety Backlog (DSAC 1 & 2)→ \$ 20B
- Some Negative Perf Trends Across Portfolio
- Aging CW Systems → Facing ReCap Phase of Lifecycle
- \$2.5B Deferred Maintenance Backlog
- Expanding Demands Serviced by ~\$4.7B Annual Budget Nationally.....Requirements Significantly Outpacing Resources





U.S. Ports and Inland Waterways: Vital to our National Economy








Navigation System



USACE Navigation Infrastructure Portfolio

- U.S. Marine Transportation Industry Supports
 *2 Trillion in Commerce Annually
- More than 48% of Consumer Goods Bought by Americans Pass Through Harbors Maintained by Corps.
- 239 Lock Chambers at 193 sites
- 13,000 Miles of Coastal and Deep Draft Channels
- 12,000 Miles of Commercial Inland and Intracoastal Waterways
- 1,067 Coastal, Great Lakes and Inland Harbors
- # States Directly Served by USACE Channels & Waterways: 40
- 15% of U.S. Domestic Freight Carried by Water
- Over 1.3 Billion Short Tons of Foreign Goods Moved Through U.S. Ports/Waterways in 2015
- Over 900 Million Short Tons of Domestic Goods Moved Thru U.S. Ports/Waterways in 2015
- Moves 60% of US Grain, 22% of Coal, 22% Petroleum
- Capacity to Help Relieve Congestion on Other Modes as U.S. Imports and Exports Projected to Increase
- Nation's Water Infrastructure is Aging, Performance is Degrading, Economic Benefits are Forgone







	Add'l Total Investment by 2020	Protects \$B in Exports	Protects \$B in GDP	Protects Jobs	Protects Personal Income
VAL. 4	¢4CD	¢070D	# C07D	700.000	¢070D

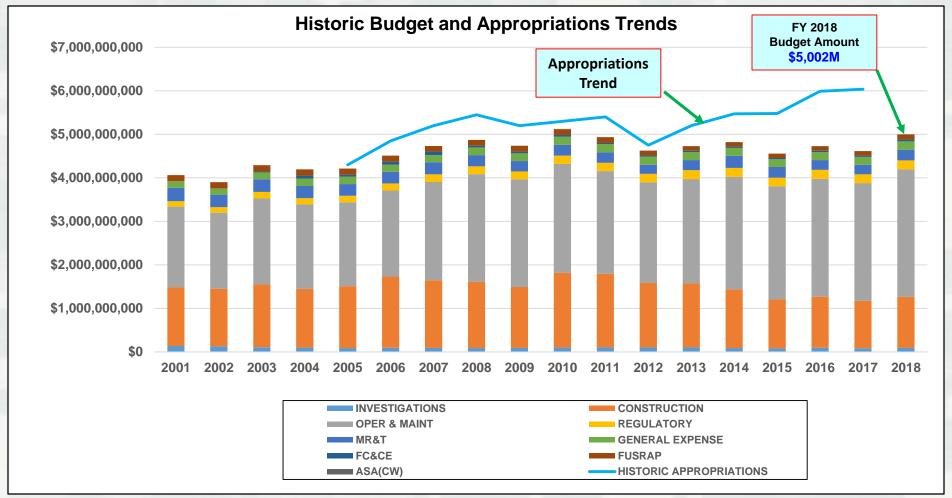
	by 2020	III Exports	III ODI	0003	Income
Waterways	\$16B	\$270B	\$697B	738,000	\$872B

\$54B \$39B \$313B \$361B **Airports** 350,000 \$107B 529,000 \$51B **Electricity** \$496B \$656B

\$84B \$541B \$20B \$416B 669,000 Water/Wastewater 877,000 Roads \$846B \$114B \$897B \$930B

Civil Works Investment Trends

(Excludes Supplemental Funding)



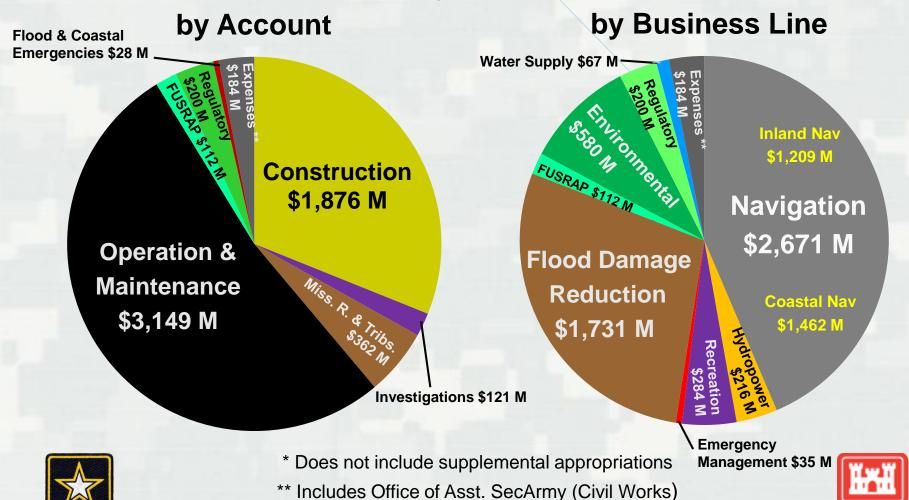




Civil Works FY 2017 Approps Bill *

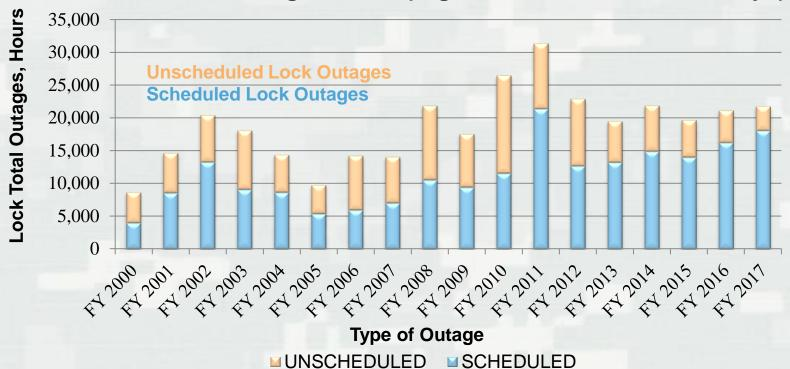
(\$ Millions)

Total: \$6.038 Billion



National Lock Portfolio Service Trends

Capital Investment Strategy (CIS)
Lock Mechanical Outage Trends (High Use Fuel Taxed Waterways)



"Assuring Performance and Reliability of Aging Water Infrastructure...."

24 x 365 x \sim 200 Sites = \sim 1,752,000 Operational Hours/Year At 21,000 Hour Level, Locks are Unavailable Around \sim 1.2% of Time due to Mechanical Issues; So, Locks are AVAILABLE to Pass Commercial Traffic Almost 99% of the Time





National Dredging Program Trends

Total Dredging FY 2007-2016



Fiscal Year 2016 Total Dredging: 202 MCY @ \$1,318 Million (~\$6.51/CY)

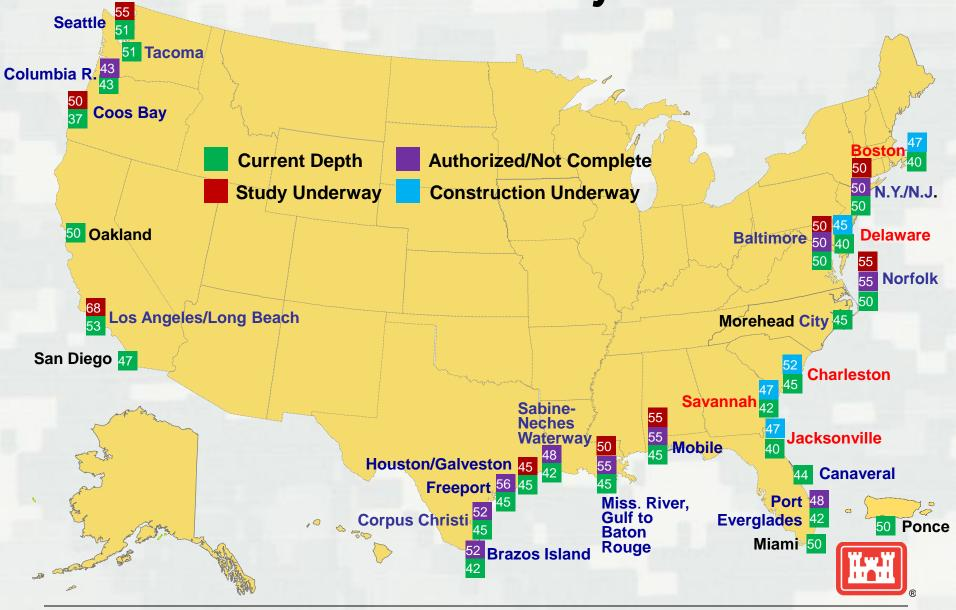


Maintenance Work: 186 MCY (92%) Hurricane Sandy & Emergency: 11 MCY (5%) New Work:

\$1,036 Million (79%)
\$ 191 Million (14%)
\$ 91 Million (7%)



Post-Panamax Port Projects/Studies









Current Civil Works Realities

- Traditional Funding and Delivery Models Increasingly Inadequate, More Agile Processes and Thinking Now Necessary
- Administration, Congress and Partners Increasingly Demanding Change in both Federal Permitting and Delivery of Federal Programs
 - Historic Level of Congressional Oversight Engagements
 - Aggressive Administration Infra Posture, Bold Ideas in Play
 - More Partners Turning to Alternative Delivery Models
- Significant Challenges and Opportunities Possible for FY 18/19
 - Presumptive FY 18 Approps Could be Substantial (~\$6B+)
 - Presumptive Storm Supp Could be Substantial (~\$0-\$12B)
 - Presumptive Admin Infrastructure Initiative Could be Transformative, With

Any Funding Likely Linked to Reforms (\$0-\$20B)

- How is the Corps Responding?
 - Drive to Deliver on Projects, Programs, Commitments
 - Powering Down Decision-Making
 - Working Closely with and Listening to Partners

Actively Supporting White House Infrastructure Initiative

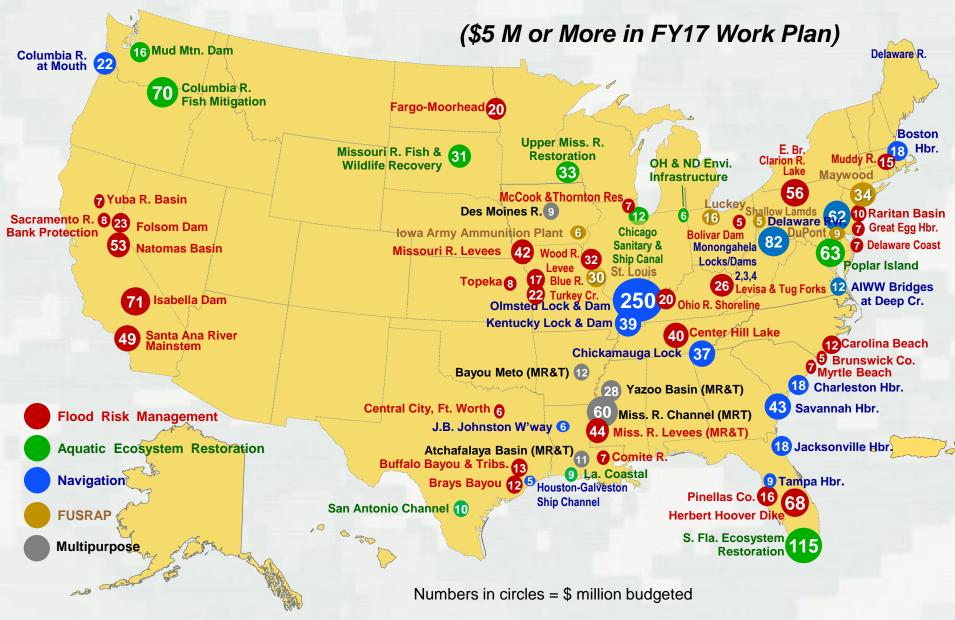


Closing Thoughts

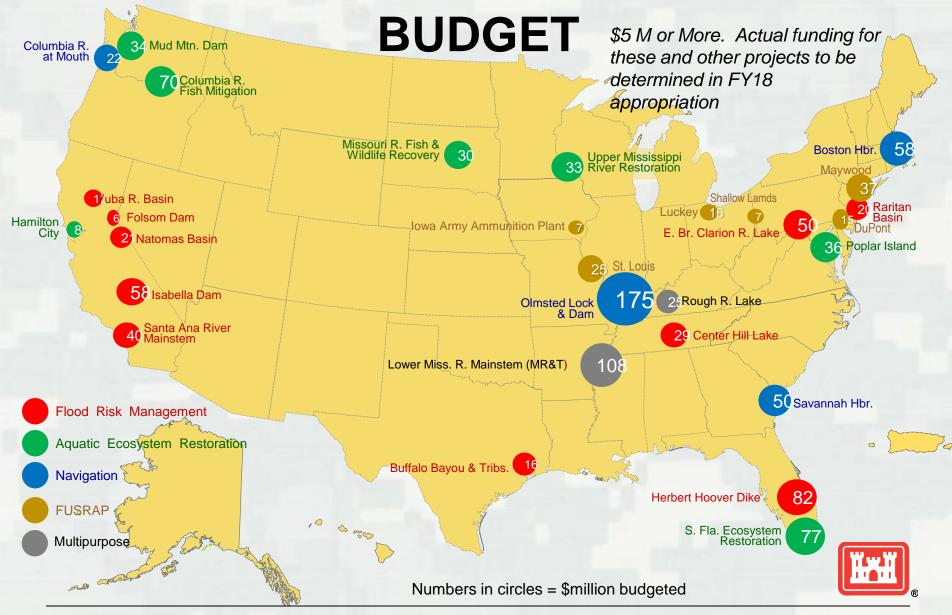
- USACE Funding Continues to be Constrained and Addressing the Nation's Infrastructure Investment Gap must be a <u>Shared</u> Federal, State and Local Responsibility.
- The Corps Doesn't Deliver Anything by Itself... Critical that We Not Lose Focus on Our <u>Partners</u>, <u>Stakeholders</u>, and Our <u>Commitments</u>
- Navigation <u>Investment</u> is Essential for the Nation's Global Trade and International Competiveness
- America's Marine Transportation System infrastructure <u>Must be a National Priority</u> in Order to Secure Adequate Levels of Investment
- Navigation <u>Investment</u> is Key to National Economy, Jobs, and Exports!



MAJOR CONSTRUCTION PROJECTS



CONSTRUCTION PROJECTS IN FY18



Navigation Challenges

- Constrained Funding, Imposes Performance Risk can't maintain authorized/constructed channel dimensions and critical infrastructure
- Funding for low commercial use projects
- Increased cost of doing business
- Aging infrastructure
- Behind in channel depths
- Environmental Issues
 - ► Air and water quality requirements
 - ► Threatened, endangered, and invasive species
 - ▶ Dredging windows

